

CINDERFORD

Guide price £255,000








14 DEAN VIEW

Dean View, Cinderford, Gloucestershire GL14 3EE



This two-bedroom detached bungalow is located in Dean View, just on the outskirts of Cinderford. The property is in an elevated position giving views over the beautiful Forest of Dean. The property is well located being within easy reach of local schools, shops and amenities.

Situated on the edge of Cinderford within close distance to the market town of Ross-on-Wye and Gloucester. This two-bedroom, semi-detached bungalow is situated in a residential area within a short distance of local amenities and schooling. Cinderford is located in the Forest of Dean with beautiful scenery and walks surrounding, while accessible links allow easy commuting to neighbouring towns and cities, providing a wonderful balance between rural and town living.

Upon entering the property, you are greeted into the hallway which offers access to all the rooms. The spacious lounge provides a warm and inviting atmosphere. The lounge seamlessly flows into a delightful conservatory with picturesque views of the forest.

The kitchen also overlooks the rear views and is equipped with appliances and ample storage space, a door from the kitchen leads out to the driveway convenient for bringing groceries in. The bungalow also features two generously sized double bedrooms, offering comfortable accommodation. A well-appointed family bathroom with three-piece shower suite ensures convenience and functionality for everyday living.

Guide price £255,000



KEY FEATURES

- Semi-Detached bungalow
- Two double bedrooms
- Close to local amenities
- Beautiful views over the forest
- Private driveway with garage





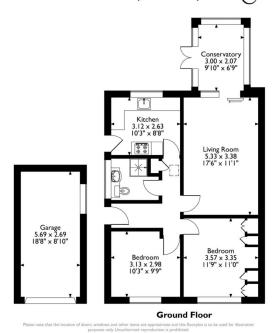
STEP OUTSIDE

To the rear of the property is a private patio garden, perfect for sitting out and enjoying the views over the forest along with a pond. There is also a further lawned area. The property also boasts a driveway with a garage, providing convenient parking and additional storage space.





Approximate Gross Internal Area Main House = 67 Sq M/721 Sq Ft Garage = 15 Sq M/161 Sq Ft Total = 82 Sq M/882 Sq Ft (2)



DIRECTIONS

From Ross-on-Wye head down the A40 towards Weston-Under-Penyard. After around 2.7 miles your will turn right. After around 3 miles turn right onto Drybrook Road then shortly after turn left onto Morse Road. After around 0.2 miles you will be turning right onto the A4136 and then immediately left onto the A4151. Stay on this road for around 2 miles where you will then turn right onto Abbots Road. At the roundabout take the 3rd exit onto St. Whites Road and then left onto Buckshaft Road. Follow the road down where you will then turn left onto Dean View. Follow the road to the end where you will find the property on your left-hand side.

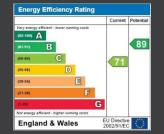






INFORMATION

Postcode: GL14 3EE Tenure: Freehold Tax Band: C Heating: Gas Drainage: Mains EPC: C



52 Broad Street, Ross-on-Wye, HR9 7DY 01989 768484 ross@archerandco.com

Toss@archerandco.com



All measurements are approximate and quoted in imperial with metric equivalents and for general guidance only and whils every attempt has been made to ensure accuracy, they must not be relied on. The fixtures, fittings and appliances referred to have not been tested and therefore no guarantee can be given that they are in working order. Floorplans and photograph are reproduced for general information and it must not be inferred that any item shown is included with the property